COUNTRY REPORT ON RESEARCH PLAN FOR FISHERIES RESOURCES SURVEY AND STUDY ON FISH STOCK IDENTIFICATION IN INDONESIA

Masayu Rahmia Anwar Putri Indriatmoko

Regional Training on Fish Larvae SEAFDEC Training Department 2022



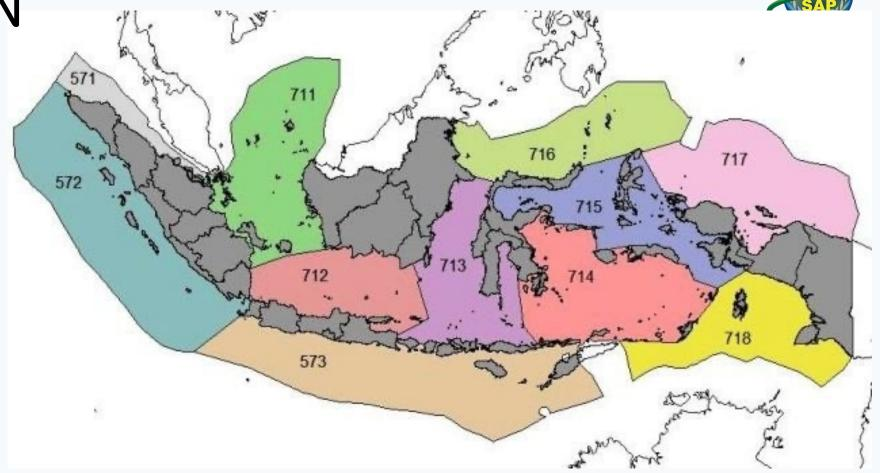




OUTLINES

- Introduction
- Recent research in fish stock study
- Some fisheries information
- •Marine Fisheries Production in Indonesia
- Research Plan

INTRODUCTION



Indonesia's marine waters have a large area with diverse biological, ecological, social, and economic characteristics and divided into 11 Fisheries Management Areas (FMA) (the Regulation of the Minister of Marine Affairs and Fisheries No. 18 / Permen-KP / 2014). This measure is taken to optimize management in the framework of sustainable fisheries.

MARINE AND FISHERIES RESEARCH DIRECTION



Policy Direction

Improvement of maritime, fisheries and marine management (National Mid-Term Development Plan 2020-2024)

STRATEGIES

- Strengthening Of Fish Resource Stock Data And Development In Fisheries Management Area
 - Fisheries Management In Inland Waters
 - Completion Of Marine Zoning Plans
 - Strengthening Management And Sustainable Use Of Marine Protected Areas
 - Increasing The Use Of Marine Bioproducts And Biotechnology.
 - Acceleration Of Aquaculture Production
 - Digital-based Fisheries Development
 - Salt Land Extensification And Intensification
 - Development Of Marine And Fishery Centers
- Ease Of Business Facilitation And Investment In Providing Insurance For Fishermen And Fish Cultivators
 - Digital-based Training And Counseling
 - Strengthening Vocational Education
 - Research And Innovation Development
 - Strengthening Marine and fisheries database, etc

The fundamental study in fisheries management is the study of fish stock (Begg & Waldman, 1999)

Recent Research in Fish Stock Study



Catch data and fish biology analysis

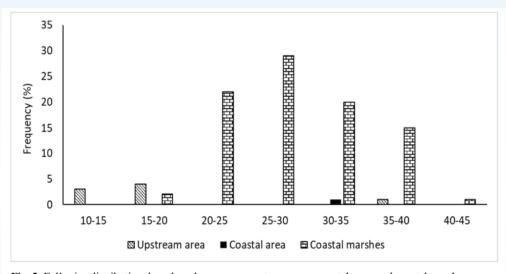
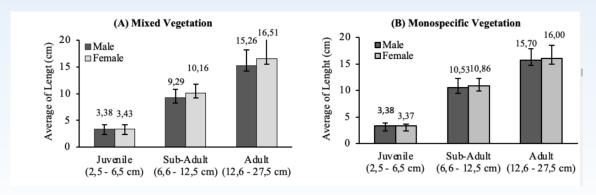
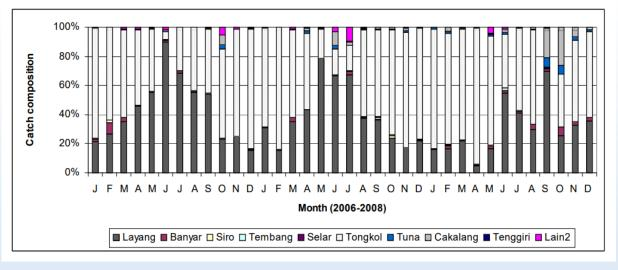


Fig. 2. Eel's size distribution, based on three zones; upstream area, coastal area, and coastal marsh.

Eel's size distribution (Putri & Syamsudin, 2021)



Comparison average length *Siganus canaliculatus* in Ambon (Latuconsina *et al.,* 2022)



Monthly catch composition of the small purse seine from Kendari waters and surrounding (Hariati, 2011)

Acoustic method

The application of the acoustic method in estimating fish stocks has several advantages: the production of data is fast, in situ, relatively accurate, and does not harm the fish resources observed (Priatna & Wijopriono, 2011)

Parasites occurrence

The species composition and abundance of parasites may differ between fish stocks due to biogeography, differential environmental tolerances of parasites, differences in availability of intermediate hosts, and different life history characteristics of the fish stocks themselves (Begg and Waldman, 1999)



Figure 2. Didymosulcus type 1, a didymozoid in



Figure 4. Didymosulcus type 3, a didymozo



Figure 6. Kollikeria type 2, a didymozoid in sit in the liver.



in situ in the gills..

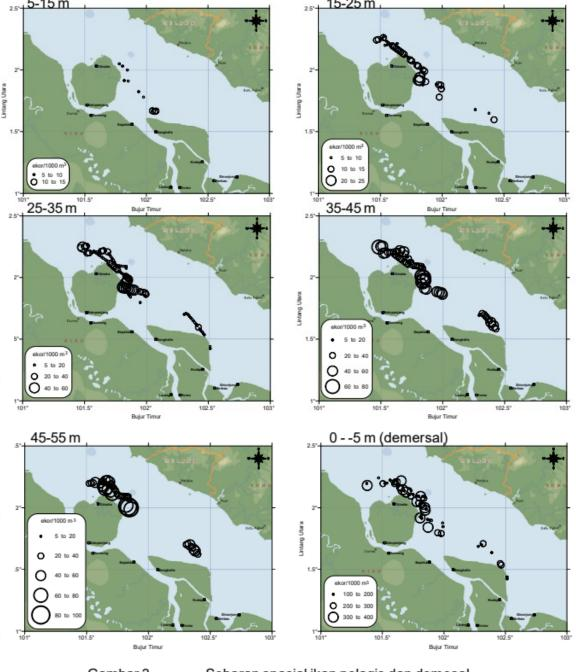


Figure 5. Kollikeria type 1, a didymozoid from



Figure 7. Kollikeria type 3, a didymozoid from the pyloric caeca.

parasites found in Tuna (Lestari et al., 2017)



Gambar 3. Figure 3.

Sebaran spasial ikan pelagis dan demesal. Spatial distributions of pelagic and demersal fish.

Morphology (Meristic and morphometric)

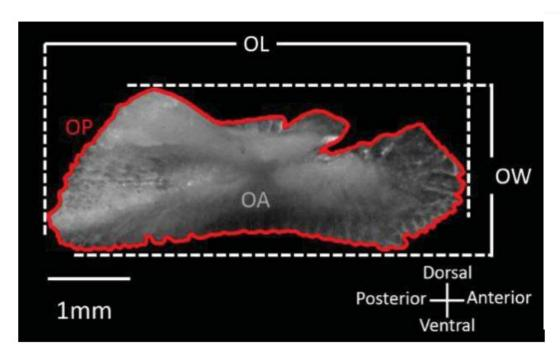
Meristic and morphometric expression of fishes is controlled by genetic and environment factors (Begg & Waldman, 1999). The example from comparison between morphometric and meristic character of Decapterus macrosoma of Makassar Strait and Bone Bay, South Sulawesi, Indonesia that show differences of morphometric character (Dahlan et al., 2014).

	Range (mm)	
Characterstic	Makassar Strait	Bone Bay
Total length (mm)	149 – 188	163 - 280
Standard Length (mm)	126 - 153	137 - 235
Counts:		
Dorsal fin rays	VIII + I, 32-35	VIII + I, 32-34
Anal fin rays	II, I 27 - 29	II, I 27 - 30
Caudal fin rays	22-24	22- 26
Ventral fin rays	12 - 14	12 - 14
Pectoral fin rays	22-23	22-23
Scales on lateral line	64 - 106	68 - 106
Scales above lateral line	14 -30	17 - 38
Scales below lateral line	28 - 70	32-65
Scales before dorsal fin	13 - 26	18-35
Scales on caudal peduncle	19 - 36	21 - 38
Measurement:		
Dorsal fin base length	43.53 - 53.32	43.98 - 51.49
Pectoral fin base length	2.94 - 4.08	2.60 - 4.71
Pelvic fin base length	1.76 - 3.14	21.75 - 2.61
Anal fin base length	23.95 - 30.47	24.46 - 26.94
Predorsal length	28.41 - 34.87	29.24 - 32.33
Caudal peduncle length	3.47 - 4.72	4.82 - 6.22
Preopercle length	7.09-10.31	6.15 - 9.14
Body Depth	13.9 - 18.52	14.11- 17.81
Longest pectoral-fin length	13.68 -16.51	12.21 - 15.31
Longest pelvic-fin length	8.35-10.19	7.11 - 9.00
Longest dorsal-fin base length	9.14 - 12.86	10.52 - 12.62
Longest dorsal-fin rays length	6.36 - 9.12	7.04 - 10.14
Longest anal-fin spine length	2.36 - 3.30	1.43- 2.50
Longest anal-fin ray length	7.11 - 8.93	6.51 - 7.48
Caudal peduncle depth	2.20 - 3.14	2.23 -3.47
Head length	18.27 - 24.81	19.61-22.93
Snout length	4.14 - 5.22	2.99 - 3.55
Postorbital length	9.21 -11.00	9.63 - 11.21
Upper jaw length	5.60 -6.92	5.78 - 7.22
Lower jaw length	5.70 - 7.08	3.65 - 5.63
Interorbital length	1.14 - 1.98	0.98 - 1.61
Head depth	13.72 - 14.69	12.95 - 13.53
Eye diameter	1.66 - 2.91	1.94 - 2.84
Head width	8.45 - 10.00	10.64 - 12.20

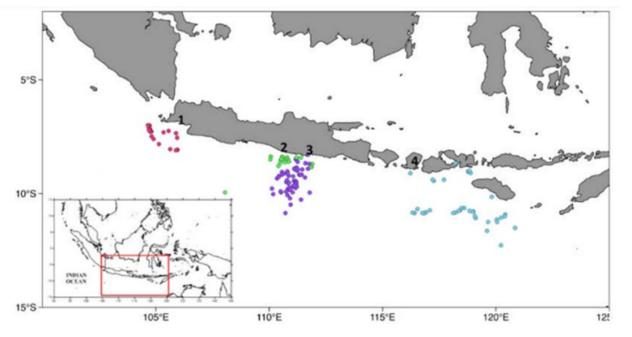


Scale and otolith analyses

The otolith shape analysis technique is still relatively rarely used in Indonesia, but is considered more efficient in terms of cost, labor, and length of analysis time. Wujdi et al. (2017), analyzed the structure of skipjack tuna stocks in the Indian Ocean using otolith shape analysis, and the result shows a single skipjack tuna in Indian Ocean



Measurement axes for otolith morphometry of skipjack tuna (K. pelamis) (Wujdi et al. 2018)

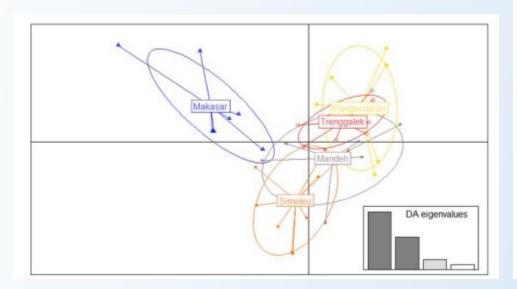


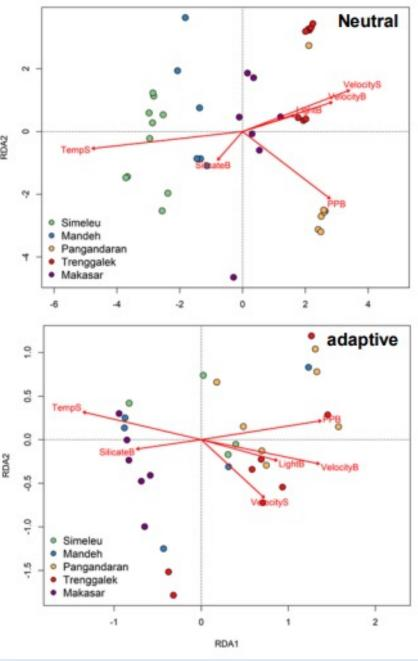
Sampling location for skipjack tuna (K. pelamis) otoliths:

(1) Binuangeun, (2) Sadeng, (3) Prigi, dan (4) Labuhan Lombok.

Genetics

The identification of marine organism in Indonesia was also conducted using molecular approach. One of the genetic population study conducted on Spiny lobster (*Panulirus homarus*) using Whole Genome SNP (~33K SNP) revealed structured population indicated separated stock from several population as well as acquired information regarding the potential environment factors affected the population as the response of local adaptation (Indriatmoko, 2022).





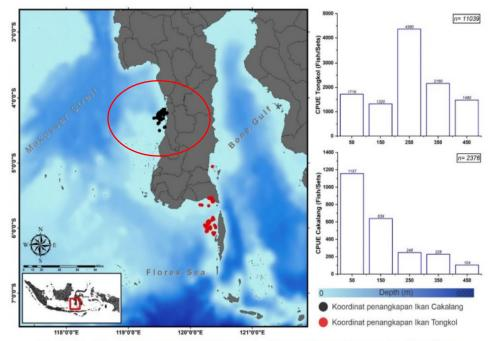
FISHERIES INFORMATION

No.	The types of fishing	Allowed fishing gears	
	gear		
1.	Surrounding nets	1. small pelagic fish purse seines with single boat; 2. Large pelagic fish pur	
		seines with single boat; 3. Anchovy purse seines; 4. small pelagic fish purse	
		seines with two boats; and 5. Without Purse Lines/Lampara	
2.	Seine nets	1. Beach seines; 2. Border seines; 3. Payang seine nets; and 4. cod-end seine	
		nets.	
3.	Trawls	1. cod-end shrimp trawls; and 2. Cod-end fish trawls	
4.	Dredges	1.Boat dredges; dan 2. Hand dredges.	
5.	Lift nets	1. portable lift nets; 2. Boat lift nets; 3. Stick Held Deep Net; and 4. Stationary	
		lift nets.	
6.	Falling gears	1. Cast nets; 2. Falling gear	
7.	Gillnets and Entangling	1. set gillnets; 2. driftnets; 3. Encircling gillnets; 4. Fixed gillnets; 5. Trammel	
	Nets	nets; dan 6. Combined gillnets and trammel nets.	
8.	Traps	1. set net; 2. Pots; 3. Fyke pots; 4. Long bag set net; 5. Togo traps; 6. Ambai	
		traps; 7. Tidal traps; 8. Pengerih traps; dan 9. Guiding barrier.	
9.	Hooks and lines	1. handlines; 2. Handlines tuna; 3. Hand operated; 4. Squid jigging; 5.	
		Mechanized squid jigging; 6. Kite lines; 7. Pole and lines; 8. Mechanized pole	
		and lines; 9. Set longlines; 10. Longlines tuna; dan 11. Trolling lines.	
10.	Other fishing gears	1. harpoons; 2. spears; 3. arrows; 4. Push nets; 5. Scoopnets; dan 6. pocongan.	

The regulation on the utilization of fisheries resources is stated in the Regulation of the Minister of Marine Affairs and Fisheries of the Republic of Indonesia No. 18 of 2021 concerning the Arrangement of Fishing Equipment and Fishing Aids in the Fisheries Management Area of the Republic of Indonesia and the High Seas and the Arrangement of Fishing Andon. This ministerial regulation regulates fishing routes, gears, and locations for fishing activities.

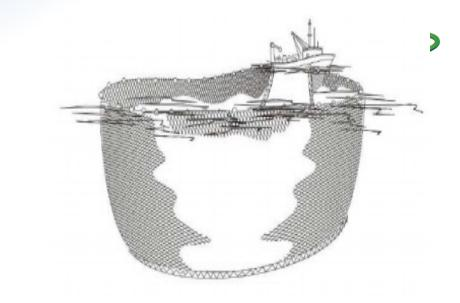
Purse seines in Makassar strait

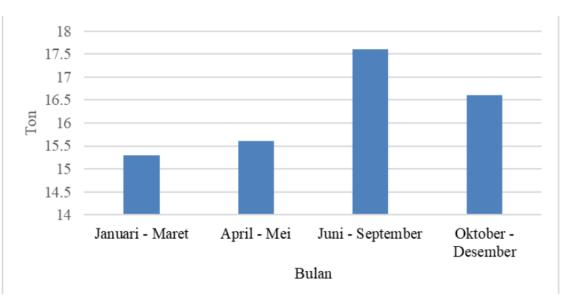
• Main fish catch: Katsuwonus pelamis (Scombridae)



Gambar 4. Daerah Penangkapan Ikan Cakalang dan Tongkol dengan Menggunakan Purse Seine pada Bulan Januari – Juni 2021.

Fishing ground (Saprudin, 2022)



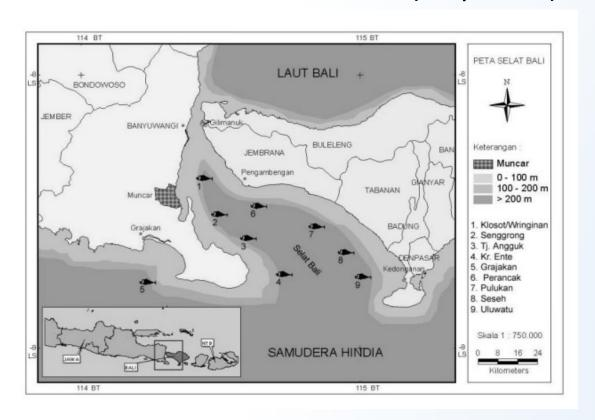


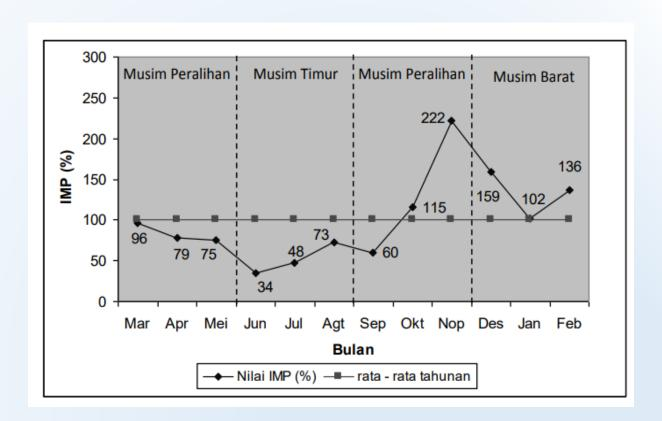
Fishing month (Huda et al., 2019)

Purse Seines Small Pelagic (Bali strait)



Main Fish: Sardinella lemuru (Clupeidae)





Fishing grounds and months of Sardinella lemuru (Clupeidae) (Simbolon et al., 2011)

Purse Seines Waring in Java Sea



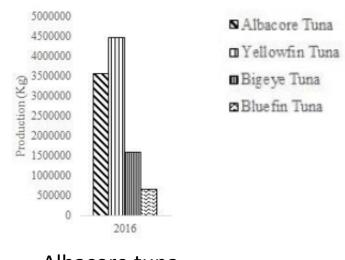
- The main catch is anchovy (Stolephorus spp, Engraulidae) (Lestari et al., 2015).
- The fishing season for anchovy takes place around the east / southeast season (May-July)



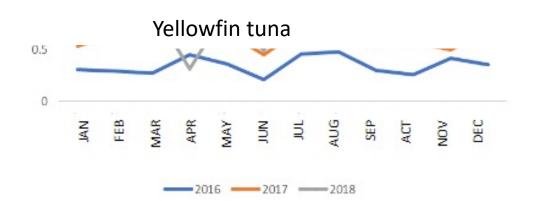
Gambar 2. Daerah penangkapan ikan teri di pantai utara Jawa dan Selat Madura. Figure 2. Fishing ground of anchovy in north coast of Java and Madura Strait.

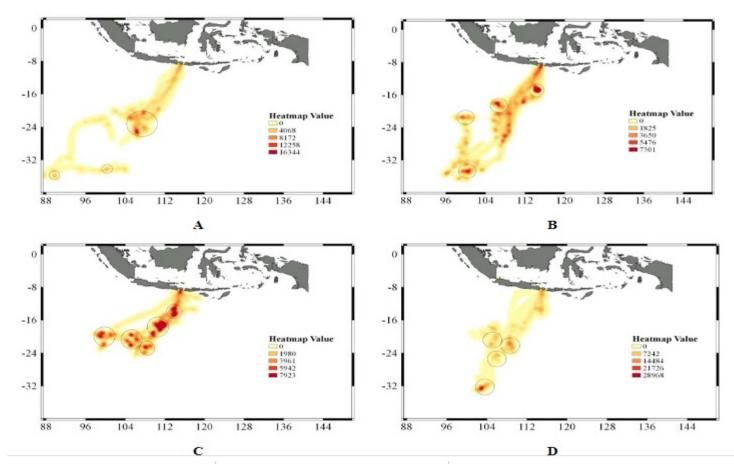
Fishing ground of purse seine waring (Zamroni et al., 2020)

Longlines Tuna









Distribution of fishing activity for longline tuna vessels based in Benoa Bali A. January -March; B. April -June; C. July - September; D.October -December

Albacore and yellow fin tuna productivity fluctuates every month.

Bottom long line

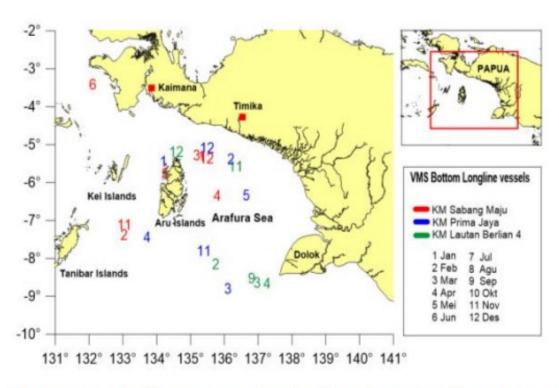
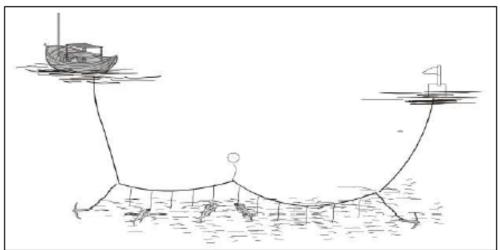


Figure 2. Fishing ground of bottom Iongine for Arabara Waters based VMS FP Probolinggo





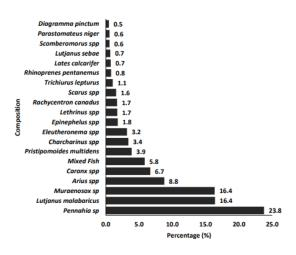


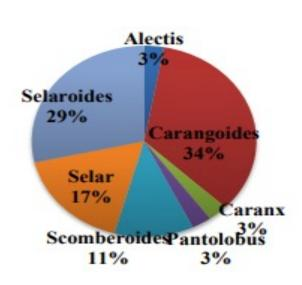
Figure 6. Catch composition of bottom longline landing in Probolinggo, 2017

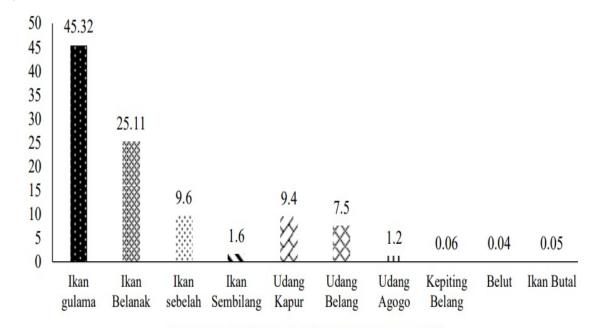
• In Pulau Maya, West Kalimantan, red snapper (Lutjanidae) is the main fish catch of bottom longline. This fisihing gear operated along the year (Wibowo & Sahari, 1999)

Traps



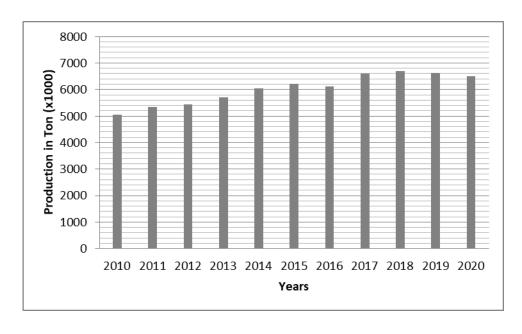
 Main fish catch depends on location. In Estuary of Tanjung Jabung timur (Irawan, et al. 2021), dominated by Johnius tracypelatus (Sciaenidae), while in seagrass beds of Bontang, East Kalimantan (Rosadi et al., 2022) dominated by Carangoides (Carangidae)



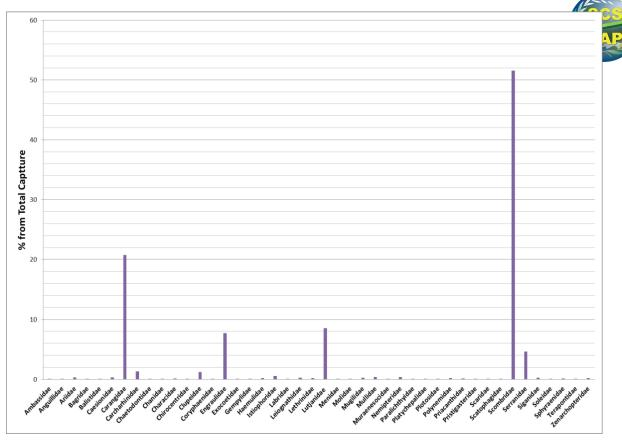


Gambar 2. Komposisi Hasil Tangkapan (%)

Marine Fisheries Production in Indonesia



Marine capture fisheries production in Indonesia from 2010 to 2020(https://statistik.kkp.go.id)

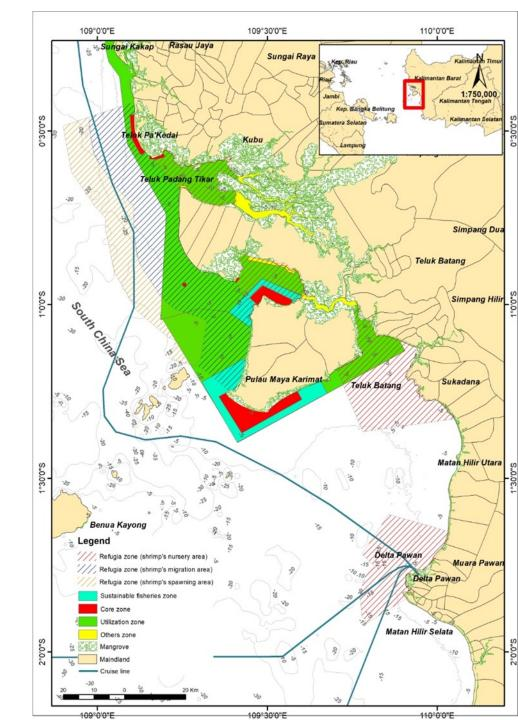


Percentage of capture volume among all fish families (https://statistik.kkp.go.id).

Most of the fish were dominated by **Scrombidae (51,54%)**, Carangidae (20,73%), Lutjanidae (8,54%), Engraulidae (7,69%), and Serranidae (4,64%)

ICHTYOPLANKTON SURVEY IN INDONESIA

- About 50 articles on ichtyoplankton studies in Indonesia
- No database for Indonesia larva fish
- Very few researchers conducted a study in ichtyoplankton





FUTURE RESEARCH PLAN

- Inventory of ichtyoplankton as novel scientific approach in determining spawning area
- Establishing quota based fisheries by considering species specific commodity and habitat protection
- To replicate fisheries refugia, we proposed a research project in Belitung for squids, and will propose for lobster in sorong-Papua, grouper in Wakatobi-Sulawesi, and snapper in Aru



THANK YOU